3Shape TRIOS Product Catalogue

Version 21.1 – Valid June 2, 2021


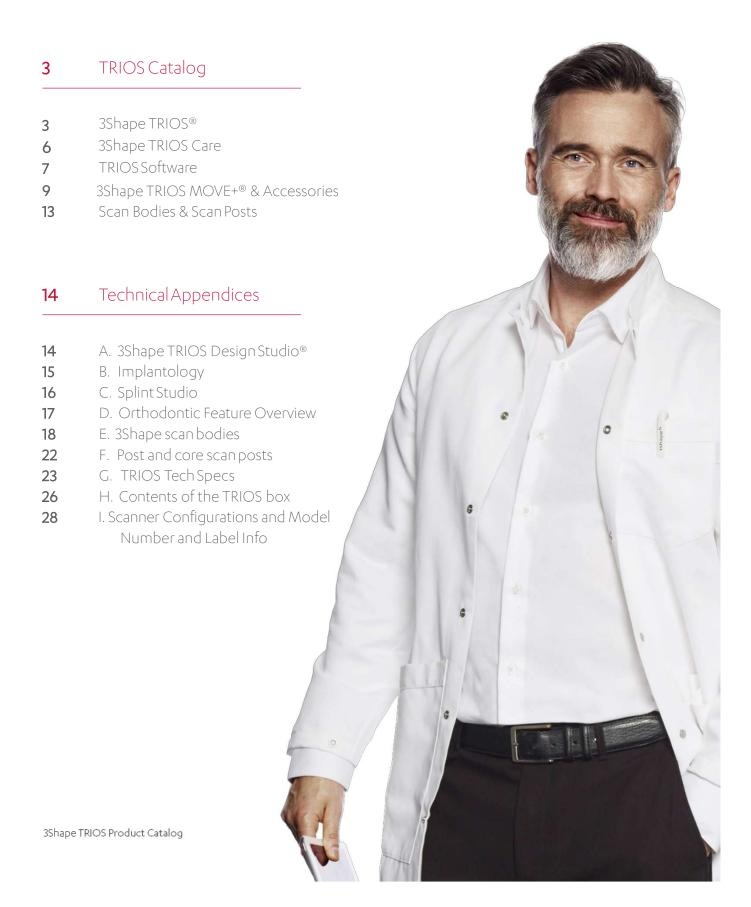




Table of Contents

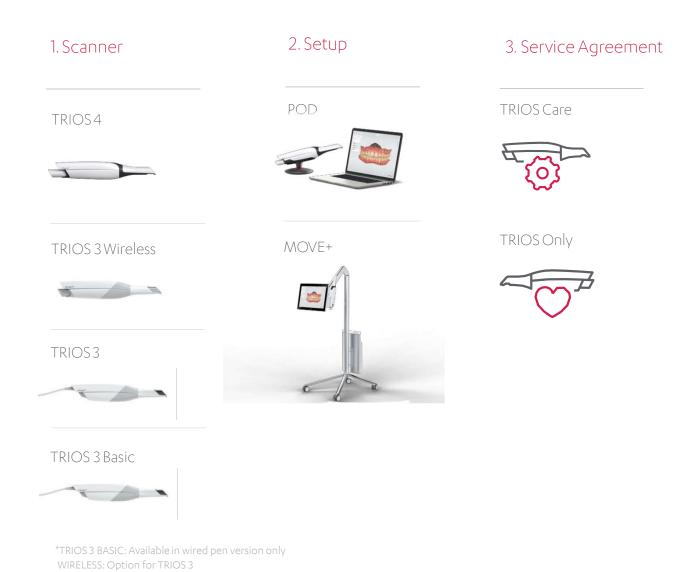


Get a great start to intraoral scanning with 3Shape TRIOS

			(San	
		3Shape TRIOS® 4 Wireless	TRIOS3	TRIOS 3 Basic
	3Shape accuracy			
Scanner Features	AlScan	\bigcirc	\bigcirc	\bigcirc
	Real colors and shade measurement		\bigcirc	\checkmark
	Wireless	\bigcirc	\bigcirc	
	TRIOS Patient Specific Motion		\checkmark	\bigcirc
	SmartTips			
	TRIOS Patient Monitoring	$\overline{\checkmark}$	$\overline{\checkmark}$	Upgrade to TRIOS 3
Software and apps	TRIOS Treatment Simulator	\bigcirc		Upgrade to TRIOS 3
	3Shape Smile Design			Upgrade to TRIOS 3
	Studio and Clinic apps	Add-on option	Add-on option	Add-on option

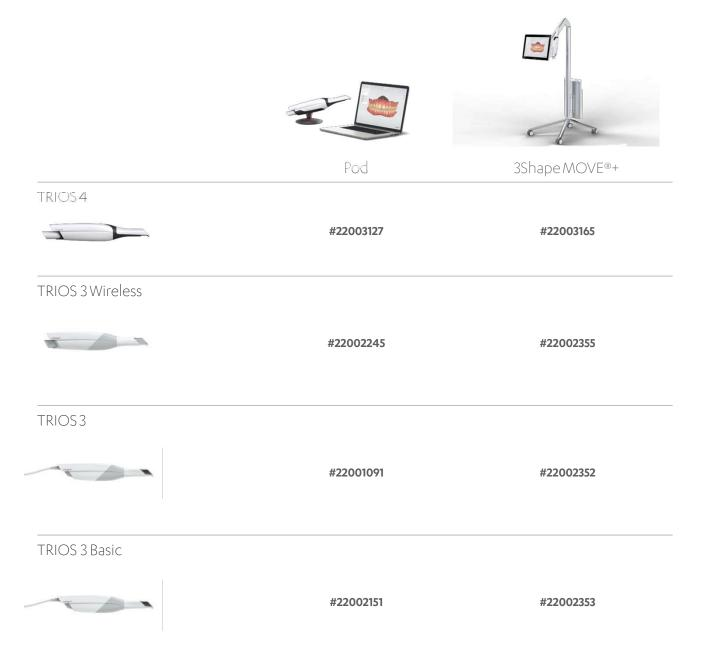
A fit for every practice

Configure and equip your TRIOS according to your needs and budget



3Shape TRIOS intraoral scanners

Be equipped for success with 3Shape TRIOS®



Select the service agreement that suits you best

Gain complete peace-of-mind from the moment you switch on your new TRIOS scanner with **TRIOS Care** – a new and improved service agreement with exceptional benefits at zero cost for the first year.

After the complimentary 1-year **TRIOS Care** expires, you can simply continue to enjoy the complete peace-of-mind benefits of the service agreement with monthly or yearly installments. You are also free to switch to **TRIOS Only** if you prefer — a basic scan-ready service agreement with limited benefits and no monthly costs.





Maximum protection 5-year full warranty secures your investment



Unlimited support

Experts at hand to answer all your questions and resolve any technical issues, fast!



Express replacement 24-48 hours replacement of faulty scanner systems safeguards your uptime



Smart ways to learn and grow Receive 3Shape Academy training points to redeem against 1-to-1 training

Coming soon for CliniCare customers

TRIOS Care and TRIOS Only will be available to CliniCare customers on expiration of active CliniCare agreements from early 2022. Switching from TRIOS CliniCare will require a minimum 24-months commitment to TRIOS Care before being eligible for TRIOS Only.

^{*} New feature availability dependent on regulatory clearance by country;

^{**} SLA varies by country;

^{***} on subscriptions for TRIOS scanners within the same clinic

3Shape TRIOS software

3Shape TRIOS® Engagement Apps

Apps developed to engage patients and advance treatment acceptance, available on Dental Desktop. Included in TRIOS 4 and TRIOS 3 subscription, but not available for TRIOS 3 Basic.



TRIOS Patient Monitoring

Bring patient care to a new and superior level via detailed monitoring, early detection and effective communication



TRIOS Treatment Simulator

Show patients envisioned result of orthodontic treatment



Smile Design

Design a smile in just minutes and share the photo-realistic images with your patients

TRIOS Clinic Apps

Apps for digital planning and designing – bring your clinic into the digital age.

TRIOS ClinicApps Item#



ImplantPlanner*

For prosthetic driven implant treatment planning (See Appendix B)

#85240040



Orthodontic Planner*

For orthodontic analysis, diagnostic and treatment planning (See Appendix C)

#80245500

Planner apps can be upgraded to Studio apps (within same app family e.g. Implantology or Orthodontics) and can be purchased anytime. See TRIOS Price List for more details.

* When combined with TRIOS Cart or 3Shape MOVE+® it is recommended to design on a separate, dedicated PC with mouse and keyboard. TRIOS Cart/TRIOS MOVE+ is optimized for scanning and patient communication.

3Shape TRIOS software

3Shape TRIOS® Studio Apps

Apps developed to enable same-day-dentistry with in-house design and production

TRIOS Studio Apps	ltem#
-------------------	-------



TRIOS DesignStudio®*

Full same-day dentistry workflow TRIOS scanning, easy designing and milling on integrated 3rd party mills (See Appendix A)

#80241140



3Shape ImplantStudio®

Prosthetic driven implant planning, custom surgical guide design and screw-retained crown design in one workflow, same-day. Manufacture components in-house or send-to partner via .STL export (see Appendix B)

#85240060



Clear Aligner Studio

Full workflow for orthodontic analysis, diagnostic and same-day start of clear aligner treatment (See Appendix C)

#80245531



Indirect BondingStudio

Full workflow for orthodontic analysis, diagnostic and same-day start of indirect bonding treatment (See Appendix C)

#80245532



SplintStudio

Full same-day dentistry workflow for design and production of splints, night guards, protectors and similar dental appliances via .STL export

#80241350

When combined with TRIOS Cart or 3Shape MOVE® it is recommended to design on a separate, dedicated PC with mouse and keyboard. TRIOS Cart/TRIOS MOVE is optimized for scanning and patient communication.

^{*} Requires active TRIOS subscription

^{**} Indirect Bonding Studio is available for sale until end of 2021, subscription and support are due until end of 2023. Thereafter, customers will be provided with a perpetual license with no subscription fees in accordance with the country's regulatory rules and guidelines.

3Shape TRIOS MOVE+

Gain next-level patient engagement and great ergonomics with 3Shape TRIOS® MOVE® +. Excite your patients by displaying their scans and treatment designs up-close, and enjoy the ease of always being able to position the set-up in the right place for optimal comfort.



Also available as a stand-alone accessory for all existing TRIOS 3 and TRIOS 4 users

Can be used as a second scanning station or replacement for a PC/CART. Compatible with TRIOS 3 Basic, TRIOS 3, TRIOS 3 Wireless, TRIOS 4.

	Item#
MOVE+ (15.6")	#22002350

3Shape TRIOS 4 accessories

General 3Shape TRIOS® 4 accessories*

defici al 331	Tape TRIO5° 4 accessories	Item#
	TRIOS 4 Tips (Box of 3)	#82610100
	TRIOS 4 Protection Tip (Box of 1)	#82610101
	TRIOS 4 Cord **	#82610102
	TRIOS 4 Calibration Kit (1 calibration target and 2 tip adapters)	#82610103
	TRIOS MOVE® + (without scanner)	#22002350
*	TRIOS 4 Wired Kit (TRIOS Pod for TRIOS 4 and TRIOS 4 Cord, without scanner)	#22003149
	TRIOS MOVE/MOVE+ Stylus Pen	#82620172

^{*} For both TRIOS 4, Wireless and Wired

TRIOS 4 Wireless exclusive accessories

TRIOS 4 WITCHESS EXCIUSIVE accessories	ltem#
TRIOS Battery (Box of 3) for TRIOS 4 Wireless	#82610105
TRIOS Charger for TRIOS 4 Wireless & TRIOS 3 Wireless Pen (includes power cord)	#22002284
TRIOS Pod for TRIOS 4 Wireless Pen (without dongle and scanner)	#22003148
TRIOS 4 Wireless Adapter	#80600142

^{**} Cord for TRIOS 4, must have Wired Pod, MOVE or MOVE+ to use

3Shape TRIOS 3 accessories

General 3Shape TRIOS® 3 accessories*

	Item#
TRIOS 3 Tips (Box of 3)	#82610018
TRIOS 3 Protection Tip (Box of 1)	#82610032
TRIOS 3 Calibration Tip (Box of 1)	#82610022
TRIOS 3 Calibration Kit (1 color calibration target and 2 tip adapters) **	#82610052
TRIOS MOVE® + (without scanner)	#22002350
TRIOS MOVE/MOVE+ Stylus Pen	#82620172

^{*} For both TRIOS 3 Wireless and TRIOS 3 Wired

^{**} This kit is for systems on Dental Desktop. Users not on Dental Desktop please reach out to support@3shape.com for assistance

3Shape TRIOS® 3 Wireless exclusive accessories

		Item#
	TRIOS Battery for TRIOS 3 Wireless Handle (Box of 3)	#82620065
	TRIOS Charger for TRIOS 3 Wireless Handle (includes power cord)	#22002283
	TRIOS 3 Battery for TRIOS 3 Wireless Pen (Box of 3)	#82620071
	TRIOS Charger for TRIOS 3 Wireless Pen (includes power cord)	#22002284
	TRIOS 3 Wireless Pod for Handle scanner (without dongle and scanner)	#23002281
3	TRIOS 3 Wireless Pod for Pen scanner (without dongle and scanner)	#23002280
	TRIOS Wireless Adapter	#80600142

TRIOS 3 Wired exclusive accessories

	Item#
TRIOS 3 Extension cable – 2.5 m	#82610082
TRIOS 3 Extension cable – 5 m	#82610081
TRIOS 3 Extension cable – 8 m	#82610080
TRIOS 3 Pod w/ Pen (without dongle and scanner)	#22002100
TRIOS 3 Pod w/ Handle (without dongle and scanner)	#22002101

3Shape scan bodies and post & core scan posts

3Shape scan bodies

3Shape proprietary scan bodies are available for the implant systems listed in this product catalog. 3Shape scan bodies can be used with 3Shape intraoral and desktop scanners and with both original and 3rd party implant providers' libraries and components.

Please note: Implant libraries are provided to the end users by the implant provider – for more information please visit www.3shape.com/scanbodies.



OriginalManufacturer	System
Biohorizons®	Tapered Internal
Biomet 3i™	Certain
Camlog®	Camlog
Dentsply-Friadent	ANKYLOS
Dentsply-Friadent	ASTRATECH
Dentsply-Friadent	ASTRA TECH EV
Dentsply-Friadent	XiVE

Original Manufacturer	System
Neodent®	Cone Morse
Neodent [®]	GrandMorse
Nobel Biocare™	Brånemark
Nobel Biocare™	Nobel Active
Nobel Biocare™	Replace Select
Osstem	TS
Straumann	Bonelevel
Straumann	Synocta
Zimmer	TSV

Post & core scan posts

Used to scan and locate shape and position of the posts. Can be used intraorally and on gypsum models.

Please see Appendix E for details about scan bodies and scan posts.

Appendix A: 3Shape TRIOS Design Studio















Scan

Digital impression with awardwinning 3Shape TRIOS® scanner

Design

Easy design of restoration with TRIOS Design Studio® software

Produce

Open system – free choice of Trusted Mill Connection for an integrated workflow

3Shape TRIOS DesignStudio®

Designed for the dental clinic, 3Shape TRIOS Design Studio is an integrated same-day dentistry solution for your TRIOS intra-oral scanner. Choose send-to-lab or in-house workflow in one software solution.

TRIOS Design Studio enables professionals to design and mill crowns, screw-retained crowns*, inlay/onlays, veneers and 3-unit bridges in the clinic in a simple and integrated workflow.

A range of 3rd party Trusted Connection mills are integrated via a validated in-house workflow. STL Export option for both scan and CAD files included for connection to other mills.

See more at 3shape.com/TRIOSdesignstudio

Details

- Exclusively sold with new or existing TRIOS subscriptions
- Full TRIOS Design Studio CAD CAM software included
- 3Shape TRIOS Scan Export (STL) included
- CAD export (STL restoration design file) option included
- Mill specific software license (CAM) may apply – contact reseller/mill manufacturer for information

^{*} Abutment Design for design of screw-retained crowns is not yet cleared for use by the FDA in the USA.













Scan

Digital impressions with award winning 3Shape TRIOS® scanner

Plar

Prosthetic driven implant planning

Print

Design and print customized surgical guides

ImplantPlanner

Plan your prosthetic driven implant procedures with the Implant Planner software based on esthetics, intended final restoration, available bone and the overall clinical situation to deliver increased treatment predictability and better outcome.

3Shape ImplantStudio®

The Implant Studio software includes all features in the Implant Planner plus the ability to design custom surgical guides as well as screw-retained crowns*. Integrate to 3D printers for in-house production or export .STL files and send-to external partner.

* Abutment Design for design of screw-retained crowns is not yet cleared for use by the FDA in the USA.

Details

- Both apps output an implant position file with the associated impression scan, which can be sent to a 3Shape lab system for restorative design
- Both apps can be sold with new or existing 3Shape TRIOS® subscriptions or as stand-alone versions – please contact your reseller for stand-alone pricing
- Implant Planner: Includes option to send planned case incl. implant position to partners for surgical guide design in Implant Studio
- Implant Studio: STL export and CAM software license included for guide and screw-retained crown production – please contact your reseller for more











Scan

Digital impression with awardwinning 3Shape TRIOS® scanner

Design

Easy design of wide range of occlusal splints with Splint Studio® software

Produce

Open system – free choice to produce in-house or by your preferred lab

3Shape SplintStudio®

3Shape Splint Studio is a go-to solution for clinics and labs that want to treat disorders like bruxism and temporomandibular joint disorder in a simple and guided workflow.

Splint Studio enables dental professionals to design and print or mill a wide variety of occlusal splints, mouth guards and night guards.

See more at <u>3shape.com/en/software/splint-studio</u>

Details

- Optimized setting for a wide range of materials, printers and milling machines, a built-in virtual articulator, direct integration to 3Shape TRIOS and 3Shape lab scanners
- 3Shape Splint Studio Export (STL) included
- App can be sold with new or existing 3Shape TRIOS® subscriptions or as stand-alone version – please contact your reseller for stand-alone pricing

Appendix D: Orthodontic Feature Overview

CaseHandling Shape Communicate* inbox Ortho TRIOS* inbox (Direct Connect) DCM export and import (3Shape file format) STLexport STLimport Preview Pictures Create Virtual base Sculpting tools Debonding to prepare for retainer Standard analysis (Botton, Space, etc.) Diagnosepatient Plantreatment Plantreatment Plantreatment Plantreatment Plantreatment Create Virtual setup Sub-setups Simulation (animation export) Extraction Advanced IPIR (incl. in reports) Real-time collision detection Automatic altachment placement and sizing Bracket placement (DB) Customized brackets prescription tables Export STL of virtual sub-setups (Clear Aligners) ID-tags Export STL of toutomized design of Bracket Transfer Tray Export STL of IDB transfer media				Orthodontic Planner	ClearAligner Studio	IndirectBonding Studio
Sanage Communicate Inflox Ortho TRIOSP inbox (Direct Connect) DCM export and import (35hape file format) STLexport STLimport Freview Pictures Create Virtual base Sculpting tools Debonding to prepare for retainer Diagnose patient Standard analysis (Bolton, Space, etc.) Diagnose patient Archanalysis Pre-defined analysis (PAR, ABO, etc.) Customized analysis (PAR, ABO, etc.) Customized analysis (Collections) & questionnaires Diagnose patient Pre-defined analysis (Collections) & questionnaires Diagnose patient Orthory Archanalysis Pre-defined analysis (Collections) & questionnaires Diagnose patient Orthory Archanalysis Pre-defined analysis (Collections) & questionnaires Diagnose patient Orthory Orthory Diagnose patient Orthory Orthory Diagnose patient Orthory Ort			PMS / Lab system integration	•	•	•
DCM export and import (3Shape file format) STLexport STLimport Preview Pictures Create Virtualbase Sculpting tools Debonding to prepare for retainer Diagnosepatient Standard analysis (Bolton, Space, etc.) 2D / 3D measurements Arch Analysis Pre-defined analysis (RAR, ABO, etc.) Customized analysis (collections) & questionnaires 2D image import CBCT DICOM import Model set comparison Virtual articulation Plantreatment Plantreatment Create Virtual setup Sub-setups Simulation (animation export) Extraction Advanced IPR (incl. in reports) Real-time collision detection Automatic ID tagging & molar number Automatic attachment placement (IDB) Customized brackets prescription tables Export STL of virtual sub setups (Clear Alligners) Droduceappliance Export STL of virtual sub setups (Clear Alligners) Droduceappliance Export STL of virtual sub setups (Clear Alligners) Droduceappliance Export STL of customized design of Bracket Transfer Tray Produceappliance Export STL of customized design of Bracket Transfer Tray Produceappliance By Total Standing (Standard Standard	4	CaseHandling	3Shape Communicate® inbox	•	•	•
STLexport STLimport PreviewPictures Create Virtual base Sculpting tools Debonding to prepare for retainer Standard analysis (Bolton, Space, etc.) 2D / 3D measurements Arch Analysis Pre-defined analysis (PAR, ABO, etc.) Gustomized analysis (collections) & questionnaires Diagnose patient Plantreatment Plantreatment Plantreatment Create Virtual setup Create Virtual setup Sub-setups Simulation (animation export) Extraction Advanced IRR (incl. in reports) Real-time collision detection Automatic ID tagging & molar number Au			Ortho TRIOS® inbox (Direct Connect)	•	•	•
STEUMPORT Preview Pictures			DCM export and import (3Shape file format)	•	•	•
Preview Pictures Create Virtual base Sculpting tools Debonding to prepare for retainer Standard analysis (Bolton, Space, etc.) Diagnosepatient Standard analysis (Bolton, Space, etc.) 2D / 3D measurements Arch Analysis Pre-defined analysis (PAR, ABO, etc.) Customized analysis (collections) & questionnaires 2D image import CBCT DICOM import Model set comparison Virtual articulation Create Virtual setup Sub-setups Simulation (animation export) Extraction Advanced IPR (incl. in reports) Real-time collision detection Automatic ID tagging & molar number Automatic attachment placement and sizing Bracket placement (IDB) Customized brackets prescription tables Export STL of virtual sub setups (Clear Aligners) D-tags Export STL of virtual sub setups (Clear Aligners) D-tags Export STL of virtual sub setups (Clear Aligners) D-tags Export STL of virtual sub setups (Clear Aligners) • • • • • • • • • • • • • • • • • •			STLexport	•	•	•
Create Virtual base Sculpting tools Debonding to prepare for retainer Plagnose patient Standard analysis (Bolton, Space, etc.) 2D / 3D measurements Arch Analysis Pre-defined analysis (PAR, ABO, etc.) Customized analysis (collections) & questionnaires 2D image import CBCT DICOM import Model set comparison Virtual articulation Create Virtual setup Sub-setups Simulation (animation export) Extraction Advanced IPR (incl. in reports) Real-time collision detection Automatic ID tagging & molar number Automatic attachment placement and sizing Bracket placement (IDB) Customized brackets prescription tables Export STL of virtual sub setups (Clear Aligners) ID-tags Export STL of virtual sub setups (Clear Aligners) ID-tags Export STL of virtual sub setups (Clear Aligners) ID-tags Export STL of virtual sub setups (Clear Aligners) ID-tags Export STL of virtual sub setups (Clear Aligners) ID-tags Export STL of virtual sub setups (Clear Aligners) ID-tags Export STL of virtual sub setups (Clear Aligners) ID-tags Export STL of virtual sub setups (Clear Aligners) ID-tags Export STL of virtual sub setups (Clear Aligners) ID-tags Export STL of virtual sub setups (Clear Aligners) ID-tags			STLimport	•	•	•
Sculpting tools			Preview Pictures	•	•	•
Debonding to prepare for retainer Standard analysis (Bolton, Space, etc.)			Create Virtual base	•	•	•
Diagnosepatient Diagnosepatient Diagnosepat			Sculpting tools	•	•	•
Diagnosepatient 2D / 3D measurements Arch Analysis Pre-defined analysis (PAR, ABO, etc.) Customized analysis (collections) & questionnaires 2D image import CBCT DICOM import Model set comparison Virtual articulation Create Virtual setup Sub-setups Simulation (animation export) Extraction Advanced IPR (incl. in reports) Real-time collision detection Automatic ID tagging & molar number Automatic attachment placement and sizing Bracket placement (IDB) Customized brackets prescription tables Export STL of virtual sub setups (Clear Aligners) ID-tags Export STL of customized design of Bracket Transfer Tray Pre-defined analysis (PAR, ABO, etc.) • • Arch Analysis • • Customized analysis (PAR, ABO, etc.) • • Customized analysis (PAR, ABO, etc.) • • Automatics analysis (park, ABO, etc.) • • Plantreatment Automatic Virtual setup • Automatic ID tagging & molar number Automatic ID tagging & molar number • Automatic ID tagging & molar number Automatic Automatic Aligners) Forting analysis (Clear Aligners) ID-tags Export STL of customized design of Bracket Transfer Tray			Debonding to prepare for retainer	•	•	•
Arch Analysis Pre-defined analysis (PAR, ABO, etc.) Customized analysis (collections) & questionnaires 2D image import CBCT DICOMimport Model set comparison Virtual articulation Create Virtual setup Sub-setups Simulation (animation export) Extraction Advanced IPR (incl. in reports) Real-time collision detection Automatic ID tagging & molar number Automatic attachment placement and sizing Bracket placement (IDB) Customized brackets prescription tables Export STL of virtual sub setups (Clear Aligners) ID-tags Export STL of customized design of Bracket Transfer Tray			Standard analysis (Bolton, Space, etc.)	•	•	•
Pre-defined analysis (PAR, ABO, etc.) Customized analysis (collections) & questionnaires 2D image import CBCT DICOMimport Model set comparison Virtual articulation Plantreatment Create Virtual setup Sub-setups Simulation (animation export) Extraction Advanced IPR (incl. in reports) Real-time collision detection Automatic ID tagging & molar number Automatic attachment placement and sizing Bracket placement (IDB) Customized brackets prescription tables Export STL of virtual sub setups (Clear Aligners) ID-tags Export STL of customized design of Bracket Transfer Tray Per-defined analysis (PAR, ABO, etc.) • • • Customized analysis (collections) • • • Customized brackets prescription tables • Export STL of virtual sub setups (Clear Aligners) ID-tags Export STL of customized design of Bracket Transfer Tray		Diagnosepatient	2D / 3D measurements	•	•	•
Customized analysis (collections) & questionnaires 2D image import CBCT DICOM import Model set comparison Virtual articulation Create Virtual setup Sub-setups Simulation (animation export) Extraction Advanced IPR (incl. in reports) Real-time collision detection Automatic ID tagging & molar number Automatic attachment placement and sizing Bracket placement (IDB) Customized brackets prescription tables Export STL of virtual sub setups (Clear Aligners) ID-tags Export STL of customized design of Bracket TransferTray			Arch Analysis	•	•	•
2D image import CBCT DICOM import Model set comparison Virtual articulation Create Virtual setup Sub-setups Simulation (animation export) Extraction Advanced IPR (incl. in reports) Real-time collision detection Automatic ID tagging & molar number Automatic attachment placement and sizing Bracket placement (IDB) Customized brackets prescription tables Export STL of virtual sub setups (Clear Aligners) ID-tags Export STL of customized design of Bracket Transfer Tray			Pre-defined analysis (PAR, ABO, etc.)	•	•	•
CBCT DICOMimport Model set comparison Virtual articulation Create Virtual setup Sub-setups Simulation (animation export) Extraction Advanced IPR (incl. in reports) Real-time collision detection Automatic ID tagging & molar number Automatic attachment placement and sizing Bracket placement (IDB) Customized brackets prescription tables Export STL of virtual sub setups (Clear Aligners) ID-tags Export STL of customized design of Bracket Transfer Tray			Customized analysis (collections) & questionnaires	•	•	•
Model set comparison Virtual articulation Plantreatment Create Virtual setup Sub-setups Simulation (animation export) Extraction Advanced IPR (incl. in reports) Real-time collision detection Automatic ID tagging & molar number Automatic attachment placement and sizing Bracket placement (IDB) Customized brackets prescription tables Export STL of virtual sub setups (Clear Aligners) ID-tags Export STL of customized design of Bracket Transfer Tray • • • Transfer Tray			2D image import	•	•	•
Plantreatment Create Virtual setup Sub-setups Simulation (animation export) Extraction Advanced IPR (incl. in reports) Real-time collision detection Automatic ID tagging & molar number Automatic attachment placement and sizing Bracket placement (IDB) Customized brackets prescription tables Export STL of virtual sub setups (Clear Aligners) ID-tags Export STL of customized design of Bracket Transfer Tray			CBCT DICOM import	•	•	•
Plantreatment Create Virtual setup Sub-setups Simulation (animation export) Extraction Advanced IPR (incl. in reports) Real-time collision detection Automatic ID tagging & molar number Automatic attachment placement and sizing Bracket placement (IDB) Customized brackets prescription tables Export STL of virtual sub setups (Clear Aligners) ID-tags Export STL of customized design of Bracket Transfer Tray			Model set comparison	•	•	•
Plantreatment Sub-setups Simulation (animation export) Extraction Advanced IPR (incl. in reports) Real-time collision detection Automatic ID tagging & molar number Automatic attachment placement and sizing Bracket placement (IDB) Customized brackets prescription tables Export STL of virtual sub setups (Clear Aligners) ID-tags Export STL of customized design of Bracket Transfer Tray			Virtual articulation	•	•	•
Sub-setups Simulation (animation export) Extraction Advanced IPR (incl. in reports) Real-time collision detection Automatic ID tagging & molar number Automatic attachment placement and sizing Bracket placement (IDB) Customized brackets prescription tables Export STL of virtual sub setups (Clear Aligners) ID-tags Export STL of customized design of Bracket Transfer Tray			Create Virtual setup	•	•	•
Extraction Advanced IPR (incl. in reports) Real-time collision detection Automatic ID tagging & molar number Automatic attachment placement and sizing Bracket placement (IDB) Customized brackets prescription tables Export STL of virtual sub setups (Clear Aligners) ID-tags Export STL of customized design of Bracket Transfer Tray		Plantreatment	Sub-setups	•	•	•
Advanced IPR (incl. in reports) Real-time collision detection Automatic ID tagging & molar number Automatic attachment placement and sizing Bracket placement (IDB) Customized brackets prescription tables Export STL of virtual sub setups (Clear Aligners) ID-tags Export STL of customized design of Bracket Transfer Tray			Simulation (animation export)	•	•	•
Real-time collision detection Automatic ID tagging & molar number Automatic attachment placement and sizing Bracket placement (IDB) Customized brackets prescription tables Export STL of virtual sub setups (Clear Aligners) ID-tags Export STL of customized design of Bracket Transfer Tray			Extraction	•	•	•
Automatic ID tagging & molar number Automatic attachment placement and sizing Bracket placement (IDB) Customized brackets prescription tables Export STL of virtual sub setups (Clear Aligners) ID-tags Export STL of customized design of Bracket Transfer Tray			Advanced IPR (incl. in reports)	•	•	•
Automatic attachment placement and sizing Bracket placement (IDB) Customized brackets prescription tables Export STL of virtual sub setups (Clear Aligners) ID-tags Export STL of customized design of Bracket Transfer Tray			Real-time collision detection		•	
Bracket placement (IDB) Customized brackets prescription tables Export STL of virtual sub setups (Clear Aligners) ID-tags Export STL of customized design of Bracket Transfer Tray			Automatic ID tagging & molar number		•	
Customized brackets prescription tables Export STL of virtual sub setups (Clear Aligners) ID-tags Export STL of customized design of Bracket Transfer Tray			Automatic attachment placement and sizing		•	
Export STL of virtual sub setups (Clear Aligners) ID-tags Export STL of customized design of Bracket Transfer Tray			Bracket placement (IDB)			•
ID-tags Export STL of customized design of Bracket Transfer Tray			Customized brackets prescription tables			•
ID-tags Export STL of customized design of Bracket Transfer Tray	8	need upon the sec	Export STL of virtual sub setups (Clear Aligners)		•	
Export STL of customized design of Bracket Transfer Tray		produce appliance Designand			•	•
			Export STL of customized design of Bracket			•
						•

Appendix E: 3Shape scan bodies

3Shape scan bodies, boxes and screw drivers as individual items can be purchased in batches of minimum five. There are no restrictions on complete kits.



ImplantSystem	ltem	Connection	REF	Item#
BioHorizons TaperedInternal	BISYS Complete Kit (1 BI, 1 BI3, 2 BIY, 2 BIG, 1 BCG)	-	BISYS	80610156
	BI System Box Only	-	-	80610157
	BI System Screwdriver	-	ВІ	80610158
	BI3 Narrow Platform 3,0	3,0	BI3	80610159
	BIY Regular Platform 3,5	3,5	BIY	80610160
	BIG Regular Platform 4,5	4,5	BIG	80610161
	BIB Wide Platform 5,7	5,7	BIB	80610162

Biomet 3i Certain



BCSYS CompleteKit (1 BC, 1 BCP, 2 BCB, 2 BCY, 1 BCG)	-	BCSYS	80610163
BC System Box Only	-	-	80610164
BC System Screwdriver	-	ВС	80610165
BCP Regular Platform 3,4	3,4	ВСР	80610166
BCB Regular Platform 4,1	4,1	ВСВ	80610167
BCY Regular Platform 5,0	5,0	BCY	80610168
BCG Regular Platform 6,0	6,0	BCG	80610169

Camlog Camlog



CCSYS Complete Kit (1 CC, 1 CCG, 2 CCY, 2 CCP, 1 CCB, 1 CC6)	-	CCSYS	80610178
CC System Box Only	-	-	80610179
CC System Screwdriver	-	СС	80610180
CCG Regular Platform 3,3	3,3	CCG	80610181
CCY Regular Platform 3,8	3,8	CCY	80610182
CCP Regular Platform 4,3	4,3	ССР	80610183
CCB Wide Platform 5,0	5,0	ССВ	80610184
CC6 Wide Platform 6,0	6,0	CC6	80610185

ImplantSystem	antSystem Item		REF	ltem#	
Dentsply-Friadent ANKYLOS	DYSYS CompleteKit (1 DY, 1 DYR, 2 DYY, 1 DYB, 1 DYG)	-	DYSYS	80610208	
	DY System Box Only	-	-	80610209	
	DY System Screwdriver	-	DY	80610210	
	DYR Regular Platform 3,5	3,5	DYR	80610211	
	DYY Regular Platform 4,5	4,5	DYY	80610212	
	DYB Regular Platform 5,5	5,5	DYB	80610213	
	DYG Regular Platform7	7	DYG	80610214	
Dentsply-Friadent ASTRATECH	DASYS Complete Kit (1 DA, 1 DAX, 2 DAS, 2 DAL)	-	DASYS	80610186	
	DA System Box Only	-	-	80610187	
	DA System Screwdriver	-	DA	80610188	
	DAX Narrow Platform	3,0	DAX	80610189	
	DAS Regular Platform	3,5-4,0	DAS	80610190	
	DAL Regular Platform	4,5-5,0	DAL	80610191	
Dentsply-Friadent ASTRA TECHEV	DESYS CompleteKit (1 DE, 1 DEG, 2 DEP, 2 DEY, 1 DEB, 1 DES)	-	DESYS	80610192	
	DE System Box Only	-	-	80610193	
	DE System Screwdriver	-	DE	80610194	
	DEG Narrow Platform 3,0	3,0	DEG	80610195	
	DEP Regular Platform 3,6	3,6	DEP	80610196	
	DEY Regular Platform 4,2	4,2	DEY	80610197	
	DEB Regular Platform 4,8	4,8	DEB	80610198	
	DE5 Wide Platform5,4	5,4	DE5	80610199	
Dentsply-Friadent XiVE	DXSYS Complete Kit (1 DX, 1 DX3, 1 DXG, 2 DXY, 2 DXB, 1 DXR)	-	DXSYS	80610200	
	DX System Box Only	-	-	80610201	
	DX System Screwdriver	-	DX	80610202	
T	DX3 Narrow Platform 3,0	3,0	DX3	80610203	
	DXG Regular Platform 3,4	3,4	DXG	80610204	
***	DXY Regular Platform 3,8	3,8	DXY	80610205	
	DXB Regular Platform 4,5	4,5	DXB	80610206	
	DXR Regular Platform 5,5	5,5	DXR	80610207	

ImplantSystem	tem Item		REF	Item#	
Neodent ConeMorse	NCSYS CompleteKit (1 NC, 1 NCP, 1 NCB, 1 NCG, 1 NCY, 1 NC5)	-	NCSYS	80610266	
	NC System Box Only	-	-	80610267	
	NC System Screwdriver	-	NC	80610265	
	NCP Narrow Platform 3,5	3,5	NCP	80610260	
	NCB Regular Platform 3,75	3,75	NCB	80610261	
	NCG Regular Platform 4,0	4	NCG	80610262	
	NCY Regular Platform 4,3	4,3	NCY	80610263	
	NC5 Wide Platform 5,0	5	NC5	80610264	
Neodent GrandMorse	NGSYS Complete Kit (1 NG, 1 NGP, 1 NGB, 1 NCG, 1 NGY, 1 NG5, 1 NG6)	-	NGSYS	80610275	
	NG System Box Only	-	-	80610276	
	NG System Screwdriver	-	NG	80610274	
2//	NGP Narrow Platform 3,5	3,5	NGP	80610268	
	NGB Regular Platform 3,75	3,75	NGB	80610269	
	NGG Regular Platform 4,0	4	NGG	80610270	
	NGY Regular Platform 4,3	4,3	NGY	80610271	
	NG5 Wide Platform 5,0	5	NG5	80610272	
	NG6 Wide Platform 6,0	6	NG6	80610273	
Nobel Biocare Brånemark	NBSYS Complete Kit (1 NB, 1 NBN, 2 NBR, 1 NBW)	-	NBSYS	80610215	
	NB System Box Only	-	-	80610216	
2 2	NB System Screwdriver	-	NB	80610217	
1000	NBN Narrow Platform	NP	NBN	80610218	
	NBR Regular Platform	RP	NBR	80610219	
	NBW Wide Platform	WP	NBW	80610220	
Nobel Biocare Nobel Active	NASYS Complete Kit (1 NA, 1NA3, 1 NAN, 1 NAR, 1 NAW)	-	NASYS	80610221	
	NA System Box Only	-	-	80610222	
	NA System Screwdriver	-	NA	80610223	
	NA3 Narrow Platform	3	NA3	80610224	
	NAN Narrow Platform	NP	NAN	80610225	
	NAR Regular Platform	RP	NAR	80610226	
	NAW Wide Platform	WP	NAW	80610227	

ImplantSystem	m Item		REF	ltem#	
Nobel Biocare Replace Select	NRSYS Complete Kit (1 NR, 1NRN, 2 NRR, 1 NRW, 1 NR6)	-	NRSYS	80610228	
	NR System Box Only	-	-	80610229	
Carrier Co.	NR System Screwdriver	-	NR	80610230	
	NRN Narrow Platform	NP	NRN	80610231	
	NRR Regular Platform	RP	NRR	80610232	
	NRW Wide Platform	WP	NRW	80610233	
	NR6 Wide Platform	6	NR6	80610234	
OsstemTS	OTSYS Complete Kit (1 OT, 1 OTM, 2 OTR)	-	OTSYS	80610235	
A Section of the sect	OT System Box Only	-	-	80610236	
	OT System Screwdriver	-	ОТ	80610237	
	OTM Mini Platform	Mini	OTM	80610238	
	OTR Regular Platform	Regular	OTR	80610239	
StraumannBonelevel	SBSYS Complete Kit (1 SB, 1 SBN, 2 SBR)	-	SBSYS	80610246	
200	SB System Box Only	-	-	80610247	
	SB System Screwdriver	-	SB	80610248	
	SBN Narrow Platform NC	NC	SBN	80610249	
	SBR Regular Platform RC	RC	SBR	80610250	
StraumannSynocta	SSYS Complete Kit (1 SS, 1 SSN, 2 SSR, 1 SSW)	-	SSSYS	80610240	
1	SS System Box Only	-	-	80610241	
(1 1 1 1 1 1 1 1 1 1 1 1 1 1 1 1 1 1 1	SS System Screwdriver	-	SS	80610242	
	SSN Narrow Platform NN	NN(NNC)	SSN	80610243	
	SSR Regular Platform RN	RN	SSR	80610244	
	SSW Wide Platform WN	WN	SSW	80610245	
ZimmerTSV	ZTSYS Complete Kit (1 ZT, 1 ZTG, 2 ZTP, 1 ZTY)	-	ZTSYS	80610251	
A. A.	ZT System Box Only	-	-	80610252	
	ZT System Screwdriver	-	ZT	80610253	
	ZTG Regular Platform 3,5	3,5	ZTG	80610254	
4	ZTP Regular Platform 4,5	4,5	ZTP	80610255	
	ZTY Wide Platform 5,7	5,7	ZTY	80610256	

Appendix F: Post & core scan posts

Note: Post and core scan posts are only available in the EU and EFTA countries.

	ltem	Scanpost length	Diameter	ltem#
PIVOMATIC compatible	PIV – (12x3 scan posts of each below single posts included)	Various	Various	80610020
	PIV – Box & auto-cleavable tray only*	Various	Various	80610120
	PL1.2 (1 single scan post)	16 mm	1,2mm	80610122
	PS1.2 (1 single scan post)	12 mm	1,2mm	80610123
	PL1.3 (1 single scan post)	16 mm	1,3 mm	80610124
	PS1.3 (1 single scan post)	12 mm	1,3 mm	80610125
	PL1.4 (1 single scan post)	16 mm	1,4 mm	80610126
	PS1.4 (1 single scan post)	12 mm	1,4 mm	80610127
	PL1.5 (1 single scan post)	16 mm	1,5 mm	80610128
	PS1.5 (1 single scan post)	12 mm	1,5 mm	80610129
	PL1.6 (1 single scan post)	16 mm	1,6 mm	80610130
	PS1.6 (1 single scan post)	12 mm	1,6 mm	80610131
	PL1.7 (1 single scan post)	16 mm	1,7 mm	80610132
	PS1.7 (1 single scan post)	12 mm	1,7 mm	80610133
CYLINDRICAL compatible	CYL – (14x3 scan posts of each belowsingle posts included)	Various	Various	80610040
•	CYL – Box & auto-cleavable tray only*	Various	Various	80610140
	CSO.90 (1 single scan post)	12 mm	0,9mm	80610142
	CLO.90 (1 single scan post)	16 mm	0,9mm	80610143
	CS1.00 (1 single scan post)	12 mm	1,0 mm	80610144
	CL1.00 (1 single scan post)	16 mm	1,0 mm	80610145
	CS1.14 (1 single scan post)	12 mm	1,14 mm	80610146
	CL1.14 (1 single scan post)	16 mm	1,14 mm	80610147
	CS1.25 (1 single scan post)	12 mm	1,25 mm	80610148
	CL1.25 (1 single scan post)	16 mm	1,25 mm	80610149
	CS1.40 (1 single scan post)	12 mm	1,4 mm	80610150
	CL1.40 (1 single scan post)	16 mm	1,4 mm	80610151
	CS1.50 (1 single scan post)	12 mm	1,5 mm	80610152
	CL1.50 (1 single scan post)	16 mm	1,5 mm	80610153
	CS1.75 (1 single scan post)	12 mm	1,75 mm	80610154
	CL1.75 (1 single scan post)	16 mm	1,75 mm	80610155

Appendix G: 3Shape TRIOS Tech Specs



3Shape TRIOS® 4 Wireless

Grip	Pen
Scannerweight	375 g (including battery)
WirelessTechnology	5GHz wireless connection link using dedicated access point (802.11AC)
Wireless Range	Sameroom, up to 5 m
Batterytime	Instant heating and 45 min continuous scanning (for a new battery)
Battery charging time	3-6 hours depending on battery charge level when charging is initiated
Batterylifetime	Approximately 80% after 300 cycles and 70% after 500 cycles.
External buttons and connection	Scan activation button (on scanner hand piece)
Environmental requirements	Operating, storage and transport conditions: See safety & setup guide*
Powersupply	See Safety & setup guide — most recent version can be found on 3Shape Partner Portal
Approvals	See Safety & setup guide – most recent version can be found on 3Shape Partner Portal
Currently supported indications (Local restrictions may apply)	Restorations: Bridges (up to 5 units), diagnostic wax-ups and digital temps, inlays, onlays, post & core, removable partial dentures, single crowns, veneers Orthodontics: Orthodontic appliances Implantology: Implants (single abutments), implant bars and bridges (up to 3 units), implant planning and surgical guides Assessment of dental status.
Supported scannable materials	In general, all materials are supported, except gemstones on the teeth, some semi-transparent or tho brackets and extremely high gloss metals
Contrastagentapplied to teeth	None(powder/sprayfree)
Accuracy	For detailed results and references to clinical studies on IOS accuracysee TRIOS – Because accuracy matters brochure – most recent version can be found on 3Shape Partner Portal
Scannertip	Removable smarttip w. built-in instant heating. Sterilizable by autoclave. May be placed on 2 positions; Scanning up or downwards.
Outputformat	DCM and STL
Working principles	Ultrafast Optical Sectioning™
Lightsource	Whiteand Blue LED

 $^{^{\}star} \;\; \mathsf{Safety} \, \& \, \mathsf{Setup} \, \mathsf{Guide} \\ \mathsf{:} \, \mathsf{Most} \, \mathsf{:ecent} \, \mathsf{version} \, \mathsf{may} \, \mathsf{be} \, \mathsf{found} \, \mathsf{on} \, \mathsf{3Shape} \, \mathsf{Partner} \, \mathsf{Portal} \\$





3Shape TRIOS® 3

TRIOS 3 Wireless

Grip	Pen	Pen		
Scannerweight	340g	373g incl. battery		
WirelessTechnology	-	5GHz wireless connection link using dedicated access point (802.11 AC)		
Wireless Range	-	Same room, up to 5 m		
Batterytime	-	5 min heating and 35 min continuous scanning (for a new battery)		
Battery charging time	-	3-6 hours depending on battery charge level when charging is initiated		
Battery lifetime	-	Approximately 80% after 300 cycles and 70% after 500 cycles.		
TRIOS 3 Basic version available	Yes	No		
External buttonsand connection	Scan activation button (on scanner hand piece)			
Environmental requirements	Operating, storage and transport conditions: See safety & setup guide*			
Powersupply	See Safety & setup guide – most recent version can be found on 3Shape Partner Portal			
Approvals	See Safety & setup guide – most recent version can be found on 3Shape Partner Portal			
Currently supported indications	Crowns, Inlays, Onlays, Veneers, Bridges up to 5 units, Single implants, Post & Core Full study model including vestibular and palatal areas (ortho) (List to be expanded)			
Supportedscannable materials	In general, all materials are supported, except gemstones on the teeth, some semi-transparent ortho brackets and extremely high gloss metals			
Contrastagent applied to teeth	None (powder/spray free)			
Accuracy	For detailed results and references to clinical studies on IOS accuracy see TRIOS – Because accuracy matters brochure – most recent version can be found on 3Shape Partner Portal			
Scannertip	Removable. Sterilizable by autoclave 150 times. May be placed on 2 positions; Scanning up or downwards.			
Outputformat	DCM and STL			
Workingprinciples	Ultrafast Optical Sectioning™			
Lightsource	LED			

^{*} Safety & Setup Guide: Most recent version may be found on 3Shape Partner Portal





Pod

3Shape MOVE® +

	, 5 5	3311dpe111012			
Dimension	Wireless Pod diameter: 12 cm Wired Pod diameter: 13 cm	(Parking position): 120 cm x 50 cm x 60 cm (Standing position): 150 cm x 50 cm x 60 cm			
Weight	Wireless Pod Handle: 465 g, Wireless Pod Pen: 345 g Wired Pod: <950g (without PC)	14kg			
Diskstorage	Depends on computer selected**	1 TBSSD			
Connection	Depends on computer selected**	WiFi module supplied: IEEE802.11b/g/n – 2.4 GHz Wired Gigabit Ethernet Ethernet IP allocation: DHCP Bluetooth v4.0, Class 1 module supplied			
Display	Depends on computer selected**	15.6" (16:9) touch display 1920 x 1080 resolution			
Processor	Depends on computer selected**	Intel i7 Quad core processor			
Operatingsystem	Depends on computer selected**	Windows 10 Enterprise CBB, 64 bit			
External buttons and connection	Depends on computer selected**	On/stand-by switch Power socket (below backpack) Brake for all wheels			
Input/output	Depends on computer selected**	Built-inspeaker USB 3.0 connector in service bay (For service purpose only. Requires torx key. See Safety & Setupguide*)			
Languagesupport	Czech, Danish, Dutch, English, French, German, Italian, Korean, Norwegian, Polish, Portuguese (Brazilian), Romanian, Spanish, Swedish, Turkish (subject to change)				
Environmental requirements	Operating, storage and transport conditions: See safety & setup guide*				
Powersupply	See Safety & setup guide*				
Approvals	See Safety & setup guide*				

^{*} Safety & Setup Guide: Most recent version may be found on 3Shape Partner Portal
** Computer should be selected from the list of approved 3Shape TRIOS® PC's in the "3Shape PC catalog"

Appendix H: Contents of the 3Shape TRIOS box





Pod

MOVE/MOVE+

TRIOS 4Wireless



TRIOS 4 Wireless scanner wand 5x TRIOS 4 scanner tips TRIOS 4 Protection tip TRIOS 4 Calibration kit 3x batteries Charger incl. power cord Wall mount kit for charger TRIOS 4 Wireless scanner pod

Wireless adapter
TRIOS 4 scanner pod for wired setup

TRIOS 4 Cord Ethernet cable USB to Ethernet adapter

Pod PSU incl. power cord Pod installation guide USB Dongle with software 3Shape subscription dongle Documentation* TRIOS 4 Wireless scanner wand 5x TRIOS 4 scanner tips TRIOS 4 Protection tip TRIOS 4 Calibration kit 3x batteries Charger incl. power cord Wall mount kit for charger

TRIOS 4 Cord TRIOS MOVE+ incl. power cord HEX S10 key (for foot assembly)

Screwdrivers TX6 and TX8 Ethernet cable Stylus

2x Fuses
USB Dongle with software
Documentation*

^{*} TRIOS Safety & Setup guide and Technical Data sheets are included in print. No user manual is included in print, but can be accessed directly from TRIOS software.





Pod

3Shape MOVE®/MOVE+

3Shape TRIOS®3 Wireless



TRIOS 3 Wireless scanner wand Charger incl. power cord Wall mount kit for charger 3x batteries
5x TRIOS 3 scanner tips
TRIOS 3 Protection tip
TRIOS 3 Calibration tip
TRIOS 3 Color Calibration kit
Wireless scanner pod
Wireless adapter
USB Dongle with software
3Shape subscription dongle
Documentation*

TRIOS 3 Wireless scanner wand Charger incl. power cord Wall mount kit for charger 3x batteries
5x TRIOS 3 scanner tips
TRIOS 3 Protection tip
TRIOS 3 Calibration tip
TRIOS 3 Color Calibration kit
TRIOS MOVE incl. power cord
HEX 510 key (for foot assembly)
Screwdrivers TX6 and TX8
Ethernet cable
2x Fuses
USB Dongle with software
Documentation*

TRIOS 3/TRIOS 3Basic



5x TRIOS 3 scanner tips
TRIOS 3 Protection tip
TRIOS 3 Calibration tip
TRIOS 3 Color Calibration kit
TRIOS 3 scanner pod
Interconnect cable
USB to Ethernet adapter
Pod PSU incl. power cord
USB Dongle with software
3Shape subscription dongle
Pod installation guide
Documentation*

TRIOS 3 scanner wand

TRIOS 3 scanner wand
5x TRIOS 3 scanner tips
TRIOS 3 Protection tip
TRIOS 3 Calibration tip
TRIOS 3 Color Calibration kit
TRIOS MOVE incl. power cord
HEX S10 key (for foot assembly)
Screwdrivers TX6 and TX8
Ethernet cable
2x Fuses
Documentation*

^{*} TRIOS Safety & Setup guide and Technical Data sheets are included in print. No user manual is included in print, but can be accessed directly from TRIOS software.

Appendix I: TRIOS Scanner Configurations and Model Number and Label Info

Scanner	Setup	ltem Number	Model Number	Device Description
TDIOC (W)	MOVE+	22003165	S3A-22	Intraoral optical scanning system, MOVE+ cart with wireless pen grip scanner
TRIOS 4 Wireless	Pod	22003127	S3P-2	Intraoral optical scanning system, pod with wireless pen grip scanner
TRIOS 3 Wireless	MOVE+	22002355	S2A-18	Intraoral digital impression system for CAD/CAM MOVE+ cart with Wireless pen-grip scanner
TRIOG 5 WITCHESS	Pod	22002245	S2P-2	Intraoral digital impression system for CAD/CAM Pod with Wireless color pen-grip scanner
TRIOS 3	MOVE+	22002352	S1A-22	Intraoral digital impression system for CAD/CAM MOVE+ cart with pen-grip scanner
	Pod	22001091	S1P-2	Intraoral digital impression system for CAD/CAM Pod with pen-grip scanner
TRIOS 3 Basic	MOVE+	22002353	S1A-22	Intraoral digital impression system for CAD/CAM MOVE+ cart with pen-grip scanner
TRIOS 3 Basic	Pod	22002151	S1P-2	Intraoral digital impression system for CAD/CAM Pod with pen-grip scanner
Accessories	Setup	ltem Number	Model Number	Device Description
MOVE+ (15.6") No Scanner	MOVE+ stand-alone accessory	22002350	C4.1	Cart for Intraoral digital impression system
TRIOS 4 Tips	Box of 3	82610100	TST-01-3tips	Scanner tips (autoclavable)
TRIOS 4 Protection Tip	Box of 1	82610101	TST-03	Protection tip
TRIOS 4 Cord		82610102	TSC-01	Cord
TRIOS 4 Calibration Kit	1 calibration target and 2 tip adapters	82610103	TST-02	Calibration kit
TRIOS Battery for TRIOS 4 Wireless	Box of 3	82610105	TB-031-W	Rechargeable pen-grip batteries - High Capacity
TRIOS 4 Wired Kit	TRIOS Pod for TRIOS 4 and TRIOS 4 Cord, without scanner	22003149	PS3-2 + TSC-01	Pod for pen-grip configuration wireless + Cord

Appendix H: TRIOS Scanner Configurations and Model Number and Label Info

Accessories	Setup	ltem Number	Model Number	Device Description
TRIOS Charger for TRIOS 4 Wireless & TRIOS 3 Wireless Pen (includes power cord)		22002284	СЗВР	Battery charger for pen-grip batteries
TRIOS Pod for TRIOS 4 Wireless Pen (without dongle and scanner)		22003148	PS3-4	Pod for pen-grip configuration wireless
TRIOS Pod For TRIOS 4 Pen (without dongle and scanner)		22003147	PS3-2	Pod for pen-grip configuration
TRIOS 3 Tips	Box of 3	82610018	S-3tip	Scanner tips w. mirror (autoclavable)
TRIOS 3 Protection Tip		82610032	S-Ptip	Protection tip
TRIOS 3 Calibration Tip		82610022	S-Ctip	Color calibration tip
TRIOS 3 Calibration Kit	1 color calibration target and 2 tip adapters	82610052	S-Ckit-3DD	Color calibration kit
TRIOS 3 Battery for TRIOS 3 Wireless Pen	Box of 3	82620071	TB-021	Rechargeable pen-grip batteries - Standard Capacity
TRIOS Charger for TRIOS 3 Wireless Pen (includes power cord)		22002284	СЗВР	Battery charger for pen-grip batteries
TRIOS 3 Wireless Pod for Pen scanner (without dongle and scanner)		23002280	PS2-2	Pod-stand for pen-grip configuration
TRIOS 3 Extension cable – 2.5 m		82610082	S1-ACC-1	Extension cable 2,5 m
TRIOS 3 Extension cable – 5 m		82610081	S1-ACC-2	Extension cable 5 m
TRIOS 3 Extension cable – 8 m		82610080	S1-ACC-3	Extension cable 8 m
TRIOS 3 Pod w/ Pen (without dongle and scanner)		22002100	PS1-2	Pod for Pen-grip configuration

This Product catalog includes products that are developed and manufactured by 3Shape A/S, 3Shape TRIOS® A/S and 3Shape Medical A/S.

Disclaimer: 3Shape products may not yet be available in all countries. For more information about availability in your country, please contact your reseller or local 3Shape Representative.

All content in this document is subject to change without notice. Copyright ©20213Shape.

Last Revised: August 20th, 2021

зshape⊳